Jason Harlow Thursday Dec. 4 12:00-1:00 SS2135





- Position, Velocity, Acceleration
- Significant Figures, Measurements, Errors
- Vectors, Relative Motion
- Studying Tips
- Equilibrium and Non-equilibrium Problems
- Circular Motion, Centripetal Force

The Particle Model

• Often motion of the object *as a whole* is not influenced by details of the object's size and shape

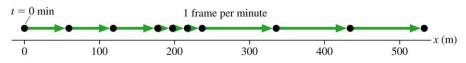
- We only need to keep track of a single point on the object
- So we can treat the object *as if* all its mass were concentrated into a single point
- A mass at a single point in space is called a particle
- Particles have no size, no shape and no top, bottom, front or back

Below us a motion diagram of a car stopping, using the particle model

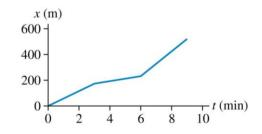


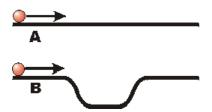
Position-versus-Time Graphs

• Below is a motion diagram, made at 1 frame per minute, of a student walking to school.



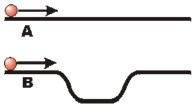
- A motion diagram is one way to represent the student's motion.
- Another way is to make a graph of *x* versus *t* for the student:





Two balls are launched along a pair of tracks with equal velocities, as shown. Both balls reach the end of the track. *Predict*: Which ball will reach the end of the track first?

- A
- B
- C: They will reach the end of the track at the same time



Demo: Two balls were launched along a pair of tracks with equal velocities. Both balls reached the end of the track. *Observe*: Which ball reached the end of the track

first?

- A
- B
- C: They reached the end of the track at the same time

Two Simple, but Vital Equations in PHY131/132

Acceleration



- Sometimes an object's velocity is constant as it moves
- More often, an object's velocity changes as it moves
- Acceleration describes a *change* in velocity
- Consider an object whose velocity changes from v
 ₁ to v
 ₂ during the time interval Δt
- The quantity $\Delta \vec{v} = \vec{v}_2 \vec{v}_1$ is the change in velocity
- The *rate of change of velocity* is called the **average acceleration**:

$$\vec{a}_{\rm avg} = \frac{\Delta \vec{v}}{\Delta t}$$

Acceleration (a.k.a. "instantaneous acceleration")

$$\vec{a} = \lim_{\Delta t \to 0} \left(\frac{\Delta \vec{v}}{\Delta t} \right) = \frac{d\vec{v}}{dt}$$

 $\neg \Lambda \vec{v}$

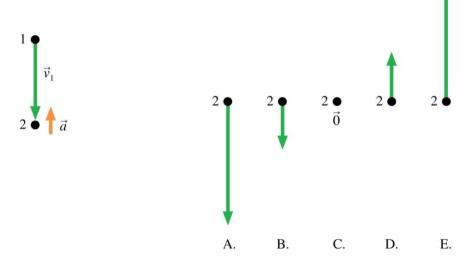
 \vec{v}_0 / \vec{v}_1

Units of $\Delta \vec{v}$ are m/s.

ā

Units of \vec{a} are m/s².

A particle has velocity \vec{v}_1 as it accelerates from 1 to 2. What is its velocity vector \vec{v}_2 as it moves away from point 2 on its way to point 3?



Unit Conversions	1 in = 2.54 cm
 It is important to be able to convert back and forth between SI units and other units 	1 mi = 1.609 km 1 mph = 0.447 m/s 1 m = 39.37 in
 One effective method is to write the conversion factor as a ratio equal to one 	1 km = 0.621 mi 1 m/s = 2.24 mph

- Because multiplying by 1 does not change a value, these ratios are easily used for unit conversions
- For example, to convert the length 2.00 feet to meters, use the ratio:

$$\frac{2.54 \text{ cm}}{1 \text{ in}} = 1$$

So that:

$$2.00 \text{ ff} \times \frac{12 \text{ inf}}{1 \text{ ff}} \times \frac{2.54 \text{ cmf}}{1 \text{ inf}} \times \frac{10^{-2} \text{ m}}{1 \text{ cmf}} = 0.610 \text{ m}$$

Error Analysis

• Almost every time you make a measurement, the result will not be an exact number, but it will be a *range* of possible values.

• The range of values associated with a measurement is described by the uncertainty, or **error**.



Exactly 3 apples (no error)

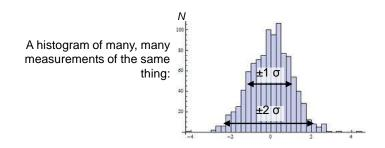
1600 ± 100 apples:

1600 is the value 100 is the error



Errors

- Errors **eliminate** the need to report measurements with vague terms like "approximately" or "≈".
- Errors give a *quantitative* way of stating your confidence level in your measurement.
- Saying the answer is 10 ± 2 means you are 68% confident that the actual number is between 8 and 12.
- It also implies that and 14 (the 2-σ range).



Estimating the Mean from a Sample

- Suppose you make N measurements of a quantity x, and you expect these measurements to be normally distributed
- Each measurement, or trial, you label with a number *i*, where *i* = 1, 2, 3, etc
- You do not know what the true mean of the distribution is, and you cannot know this
- However, you can estimate the mean by adding up all the individual measurements and dividing by N:

$$\overline{x}_{est} = \frac{1}{N} \sum_{i=1}^{N} x_i$$

Estimating the Standard Deviation from a Sample

- Suppose you make *N* measurements of a quantity *x*, and you expect these measurements to be normally distributed
- It is impossible to know the true standard deviation of the distribution
- The best estimate of the standard deviation is:

$$\sigma_{\text{est}} = \sqrt{\frac{1}{N-1} \sum_{i=1}^{N} (x_i - \overline{x}_{\text{est}})^2}$$

- The quantity N 1 is called the number of degrees of freedom
- In this case, it is the number of measurements minus one because you used one number from a previous calculation (mean) in order to find the standard deviation.

Reading Error (Digital)

- For a measurement with an instrument with a digital readout, the reading error is usually "± one-half of the last digit."
- This means one-half of the power of ten represented in the last digit.
- With the digital thermometer shown, the last digit represents values of a tenth of a degree, so the reading error is ½ x 0.1 = 0.05°C



• You should write the temperature as 12.80 ± 0.05 °C.

Propagation of Errors

• If
$$z = x + y$$

• or
$$z = x - y$$

• then
$$\Delta z = \sqrt{\Delta x^2 + \Delta y^2}$$

• If
$$z = xy$$

• or
$$z = x/y$$

• then $\frac{\Delta z}{z} = \sqrt{\left(\frac{\Delta x}{x}\right)^2 + \left(\frac{\Delta y}{y}\right)^2}$

Propagation of Errors

• Rule #2.1 (multiply by exact constant rule):

• If
$$z = xy$$
 or $z = x/y$

• and x is an exact number, so that $\Delta x=0$

• then
$$\Delta z = |x| (\Delta y)$$

- Rule #3 (exponent rule):
- If $z = x^n$

• then
$$\frac{\Delta z}{z} = n \frac{\Delta x}{x}$$

The Error in the Mean

- Many individual, independent measurements are repeated N times
- Each individual measurement has the same error Δx
- Using error propagation you can show that the error in the estimated mean is:

$$\Delta \overline{x}_{\rm est} = \frac{\Delta x}{\sqrt{N}}$$


Free Fall

• The motion of an object moving under the influence of gravity only, and no other forces, is called **free fall**

• Two objects dropped from the same height will, if air resistance can be neglected, hit the ground at the same time and with the same speed

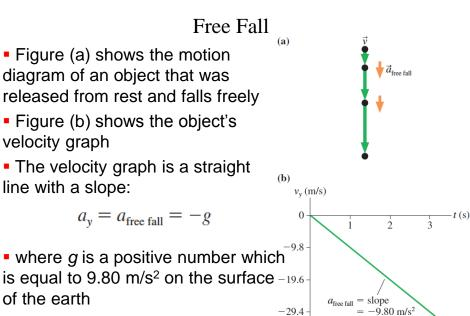
•The acceleration is constant:

 $\vec{a}_{\text{free fall}} = (9.80 \text{ m/s}^2, \text{ vertically downward})$



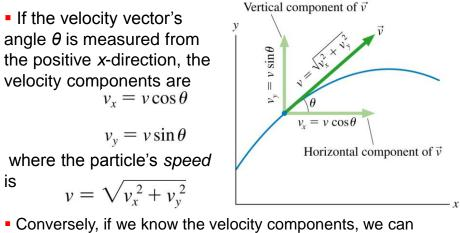


The bowling ball and feather seen here are falling in a vacuum http://youtu.be/E43-CfukEgs.



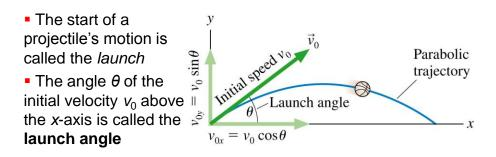
Other planets have different values
 of g

Two-Dimensional Kinematics



$$\tan\theta = \frac{v_y}{v_x}$$

Projectile Motion



The initial velocity vector can be broken into

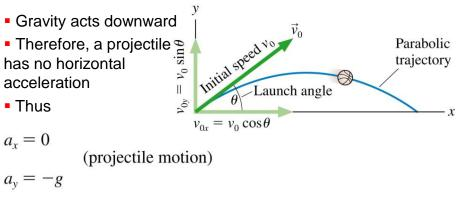
components

$$v_{0x} = v_0 \cos \theta$$

$$v_{0y} = v_0 \sin \theta$$

where v_0 is the initial speed

Projectile Motion



- The vertical component of acceleration a_v is -g of free fall
- The horizontal component of a_x is zero
- Projectiles are in free fall


Reasoning About Projectile Motion

A heavy ball is launched exactly horizontally at height *h* above a horizontal field. At the exact instant that the ball is launched, a second ball is simply dropped from height *h*. Which ball hits the ground first?

 If air resistance is neglected, the balls hit the ground simultaneously

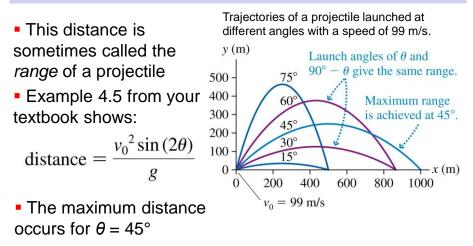
• The initial horizontal velocity of the first ball has *no* influence over its vertical motion

• Neither ball has any initial vertical motion, so both fall distance *h* in the same amount of time



Range of a Projectile

A projectile with initial speed v_0 has a launch angle of θ above the horizontal. How far does it travel over level ground before it returns to the same elevation from which it was launched?



Relative Velocity

- Relative velocities are found as the time derivative of the relative positions.
- \vec{v}_{CA} is the velocity of C relative to A.
- \vec{v}_{CB} is the velocity of C relative to B.
- \vec{v}_{AB} is the velocity of reference frame A relative to reference frame B.

$$\vec{v}_{\rm CB} = \vec{v}_{\rm CA} + \vec{v}_{\rm AB}$$

• This is known as the Galilean transformation of velocity.

Relative Motion

- Note the "cancellation"
- \$\vec{v}_{TG}\$ = velocity of the Train relative to the Ground
- \$\vec{v}_{PT}\$ = velocity of the
 Passenger relative to the
 Train
- v
 _{PG} = velocity of the
 Passenger relative to the
 Ground

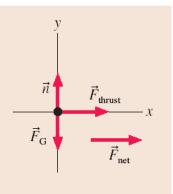


 $\vec{v}_{PG} = \vec{v}_{PT} + \vec{v}_{TG}$ Inner subscripts

disappear

Free-Body Diagrams

A free-body diagram represents the object as a particle at the origin of a coordinate system. Force vectors are drawn with their tails on the particle. The net force vector is drawn beside the diagram.



Equilibrium

- An object on which the net force is zero is in equilibrium
- If the object is at rest, it is in static equilibrium

If the object is moving along a straight line with a constant velocity it is in dynamic equilibrium

The requirement for either type of equilibrium is:

$$(F_{\text{net}})_x = \sum_i (F_i)_x = 0$$

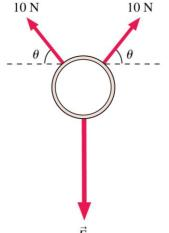
$$(F_{\rm net})_y = \sum_i (F_i)_y = 0$$



The concept of equilibrium is essential for the engineering analysis of stationary objects such as bridges.

A ring, seen from above, is pulled on by three forces. The ring is not moving. How big is the force *F*? θ A. 20 N Β.

- $10\cos\theta$ N
- C. $10\sin\theta N$
- D. $20\cos\theta N$
- E. $20\sin\theta N$



Why are you at University?

- A. To get a pretty degree with a red sticker, which I can frame and hang on my wall
- B. My parents said I "have to"
- C. You can't get a good job without a university education
- D. I'm just here to learn interesting stuff
- E. ...other, or combo of above.



Time Management

- Create and diligently maintain a detailed and thorough calendar with EVERY test, homework, lecture, lab, tutorial and reading assignment on it, so you never get surprised or take a late penalty.
- The ultimate goal of most science courses is the final exam: you should start studying for the final exam a month or two in advance.
- Try to get an adequate amount of sleep every night, so that you do not feel sleepy during the rest of the day.



Food and Exercise

- There are four food groups:
 - Vegetables and Fruit
 - Grain Products
 - Dairy
 - Meat and Alternatives (like nuts, tofu, eggs)
- Physical activity not only improves health but it improves circulation of blood to the brain.
- Try to get 35-40 minutes of brisk physical activity, 5 or 6 times per week. (I ♥ DDR!)



Study Groups – working with Peers

• Find student (students) in class that you work well with on MasteringPhysics, end-ofchapter suggested problems, and past tests.



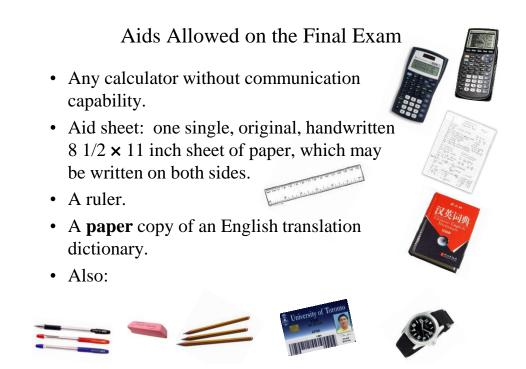


The best way to learn is to teach! If you can't explain to someone else what you have done, you haven't really understood it! (This is harder than you think!)

UNIVERSITY C LIBRARIES		Past Tests and Exams
Welcome to University of 7	Foronto Libraries	1
OLD EXAMS REPOSITOR	Y	
PHY Go Ea	d exams is to get the course and pro-	ining and going through old tests to know "the system". of will have a certain pattern and pattern in advance gives you an Don't count on lightning to strike twice – memorizing old test questions rarely works!

тhe	Final	exam	come	т <u>ђ</u>		
Course	Last Name	Date	Time	Location		
PHY131H1F	A - HA	MON 15 DEC	PM 2:00 - 4:00	EX 100		
PHY131H1F	HE - OT	MON 15 DEC	PM 2:00 - 4:00	EX 200		
PHY131H1F	OV - SET	MON 15 DEC	PM 2:00 - 4:00	EX 300		
PHY131H1F	SEW - UM	MON 15 DEC	PM 2:00 - 4:00	EX 310		
PHY131H1F	UN - X	MON 15 DEC	PM 2:00 - 4:00	EX 320		
PHY131H1F	Y - Z	MON 15 DEC	PM 2:00 - 4:00	HA 403		
 EX is Central Exams Facility, 255 McCaul St. (just south of College St.) 						

• HA is the Haultain Building: This building is behind the Lassonde Mining Bldg., 170 College St. (The alley has a sign directing you to the Haultain Bldg. or you can go by King's College Road immediately behind the Lassonde Mining Building.)



Sunday Dec. 14: Go see a movie!



- The evening before a test is NOT the best time to study (it is just the most popular)
- Don't worry you have been studying since the 1st week of classes!
- You need to relax and get your mind physically ready to focus on Monday.

During the Exam

- Exam begins at 2:00pm SHARP!!!
- Skim over the entire exam from front to back **before** you begin. Look for problems that you have confidence to solve first.
- If you start a problem but can't finish it, leave it, make a mark on the edge of the paper beside it, and come back to it after you have solved all the easy problems.
- When you are in a hurry and your hand is not steady, you can make little mistakes; if there is time, do the calculation twice and obtain agreement.
- Bring a snack or drink.
- Don't leave a test early!



Non-Equilibrium

• Suppose the *x*- and *y*-components of acceleration are *independent* of each other

• That is, a_x does not depend on y or v_y , and a_y does not depend on x or v_x

- Your problem-solving strategy is to:
- 1. Draw a free-body diagram
- 2. Use Newton's second law in component form:

$$(F_{\text{net}})_x = \sum F_x = ma_x$$
 and $(F_{\text{net}})_y = \sum F_y = ma_y$

The force components (including proper signs) are found from the free-body diagram

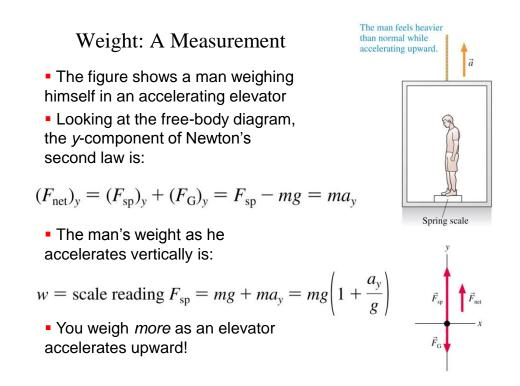
Gravity: $F_{\rm G} = mg$ is just a short form!

$$F_{1 \text{ on } 2} = F_{2 \text{ on } 1} = \frac{Gm_1m_2}{r^2}$$

and

 $\vec{F}_{\rm G} = (mg, \text{straight down})$

are the same equation, with different notation! The only difference is that in the second equation we have assumed that $m_2 = M$ (mass of the earth) and $r \approx R$ (radius of the earth).



An astronaut takes her bathroom scales to the moon, where g = 1.6 m/s². On the moon, compared to at home on earth:

- A. Her weight is the same and her mass is less.
- B. Her weight is less and her mass is less.
- C. Her weight is less and her mass is the same.
- D. Her weight is the same and her mass is the same.
- E. Her weight is zero and her mass is the same.

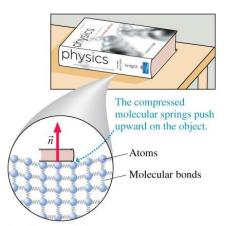
Normal Force

 When an object sits on a table, the table surface exerts an upward contact force on the object

 This pushing force is directed perpendicular to the surface, and thus is called the normal force

• A table is made of *atoms* joined together by *molecular bonds* which can be modeled as springs

 Normal force is a result of many molecular springs being compressed ever so slightly



Tension Force

 When a string or rope or wire pulls on an object, it exerts a contact force called the tension force

- The tension force is in the direction of the string or rope
- A rope is made of *atoms* joined together by *molecular bonds*

 Molecular bonds can be modeled as tiny *springs* holding the atoms together

 Tension is a result of many molecular springs stretching ever so slightly

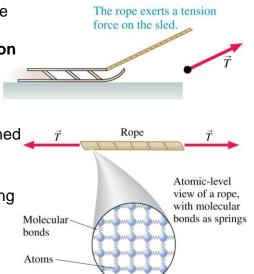
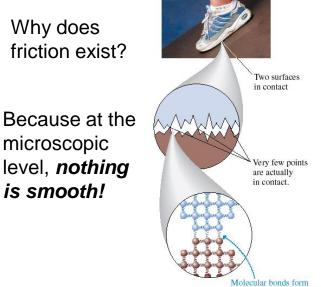
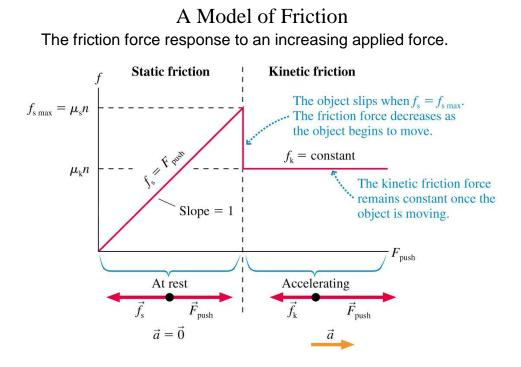


FIGURE 6.19 An atomic-level view of friction.




Molecular bonds form between the two materials. These bonds have to be broken as the object slides.



Rolling Motion

If you slam on the brakes so hard that the car tires slide against the road surface, this is kinetic friction
Under normal driving conditions, the portion of the rolling wheel that contacts the surface is *stationary*, not sliding



• If your car is accelerating or decelerating or turning, it is *static friction* of the road on the wheels that provides the net force which accelerates the car


Drag

• The air exerts a drag force on objects as they move through the air

 Faster objects experience a greater drag force than slower objects

 The drag force on a high-speed motorcyclist is significant

 The drag force direction is opposite the object's velocity



Drag

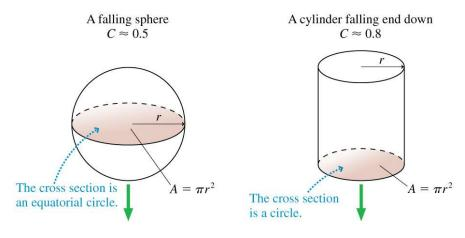
• For normal sized objects on earth traveling at a speed *v* which is less than a few hundred meters per second, air resistance can be modeled as:

 $\vec{D} = (\frac{1}{2}C\rho Av^2$, direction opposite the motion)

- *A* is the *cross-section area* of the object
- ρ is the density of the air, which is about 1.2 kg/m³

• *C* is the drag coefficient, which is a dimensionless number that depends on the shape of the object

Cross Sectional Area depends on size, shape, and direction of motion.



...Consider the forces on a falling piece of paper, crumpled and not crumpled.

Terminal Speed

• The drag force from the air increases as an object falls and gains speed

• If the object falls far enough, it will eventually reach a speed at which $D = F_{G}$

• At this speed, the net force is zero, so the object falls at a *constant* speed, called the terminal speed v_{term} Terminal speed is reached when the drag force exactly balances the gravitational force: $\vec{a} = \vec{0}$.

$$v_{\text{term}} = \sqrt{\frac{2mg}{C\rho A}}$$

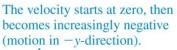
 \vec{F}_{G}

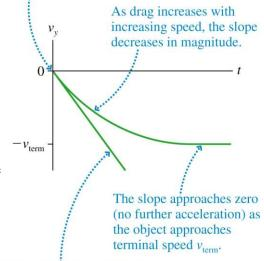
Terminal Speed

• The figure shows the velocity-versus-time graph of a falling object with and without drag

• Without drag, the velocity graph is a straight line with $a_y = -g$

• When drag is included, the vertical component of the velocity asymptotically approaches $-v_{\text{term}}$





Without drag, the graph is a straight line with slope $a_y = -g$.

Propulsion

 If you try to walk across a frictionless floor, your foot slips and slides *backward*

 In order to walk, your foot must *stick* to the floor as you straighten your leg, moving your body forward

- The force that prevents slipping is *static friction*
- The static friction force points in the *forward* direction

It is static friction that propels you forward!

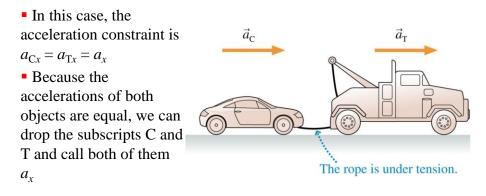


What force causes this sprinter to accelerate?

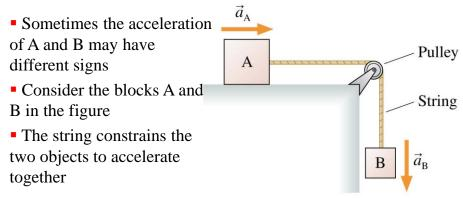
Acceleration Constraints

• If two objects A and B move together, their accelerations are *constrained* to be equal: $a_A = a_B$

- This equation is called an acceleration constraint
- Consider a car being towed by a truck



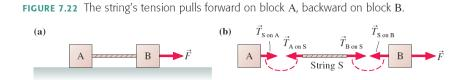
Acceleration Constraints



• But, as A moves to the right in the +x direction, B moves down in the -y direction

• In this case, the acceleration constraint is $a_{Ax} = -a_{By}$

The Massless String Approximation



Often in physics problems the mass of the string or rope is much less than the masses of the objects that it connects. In such cases, we can adopt the following **massless string approximation**:

$$T_{\rm B \ on \ S} = T_{\rm A \ on \ S}$$
 (massless string approximation)



A car is parked on a flat surface.

The car has a mass, *m*, and a downward force of gravity on it of magnitude $F_G = mg$.

Why is the normal force equal to mg?

- A. Because that is the equation for normal force: n = mg
- B. Because acceleration is zero, so the forces must balance
- C. Because of Newton's 3rd Law: the two forces must be equal and opposite

Good Luck!!



- I'll see you on Monday, Dec. 15 at 2:00pm
- Then I hope to see you again on Monday, January 5 for the first class of PHY132!
- I will start by talking about Waves Chapter 20!
- PHY132 goes on to cover Sound, Optics, Electricity, Magnetism and Einstein's Theory of Relativity!
- Next up: Andrew at 1:00pm

