

Switch Mode Power Supplies Single Output AC/DC Power Supply with PFC

AWSP150-12

Description:

The AWSP150-12 is a single output power supply. This power supply is designed for a wide variety applications where high reliability is desired, including applications for the industrial and telecommunications markets. Excellent performance specifications are provided, together with compliance to European EMC (EN55022, Class B and EN61000-3-2), and Low Voltage directive (TUV EN60950).

Specifications (@25C)

Input Characteristics:

Input Voltage: Input Frequency Range: Max Input Current: Max Inrush Current: **Power Factor:** Leakage Current:

88-264Vac 47-63Hz 2.7A @ Vin (rated) 20A@110Vac, 40A@220Vac at cold start >0.92 <3.5mA/240Vac

12Vdc

12.5A

150W

±10%

180mV

±0.5%

±0.5%

ON/OFF

199x98x42

2 years

<0.03%/°C (10-50°C)

300ms max @ 230VAc

At 105%<Load<150%

560g net, 610g gross

Natural Convection

20ms min, 100% Load@230Vac

134kHz (PWM) / 67kHz (PFC)

600ms max, 100% Load@230Vac

80%

Output Characteristics:

Output Voltage: Output Current: Output Power: Adjustable Output Range: **Ripple & Noise:** Load Regulation: Line Regulation: Efficiency: Temperature Drift: Start-up Time: Hold-up Time: **Rise-up Time: Over Current Protection: Over Voltage Protection:**

General Specifications:

Switching Frequency: Dimension (LxWxH): Weight: Cooling: Isolation Resistance: **Dielectric Strength:** Warranty:

Environmental Specifications:

Operating Humidity:

Storage Humidity:

Vibration:

-10° to 60°C **Operating Temperature:** 20 to 90% RH, non-condensing Storage Temperature: -25 to 75°C 10 to 95% RH, non-condensing 10-55Hz, 2G 1min/cycle, period of 60min, each X, Y & Z axis

I/P-O/P, I/P-FG, O/P-FG: 500VDC/100Mohms

EMC & Safety Specifications:

EMC Emissions:

ESD Susceptibility: Radiated Susceptibility: Fast Burst: Surge: Safety Approval:




Web: www.TriadMagnetics.com Phone 951-277-0757 Fax 951-277-2757

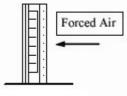
Conforms to EN55022, VCCI, CISPR22 Class B (Conducted & Radiated); IEC-61000-4-2, 61000-4-4, 61000-4-5, 61000-4-11 EN61000-4-2 (15kV/8kV) EN61000-4-3 (3Vm⁻¹) EN61000-4-4 (2kV) EN61000-4-5 (1kV/2kV) UL 60950 (UL File No: E204980) TUV EN60950 (TUV No: 50058679)

At 125%<Load<145%@I/P:115/230VAC. Reset by recycle AC

I/P-O/P: 3KVac; I/P-FG: 2.5KVac; O/P-FG: 0.5KVac 1 min



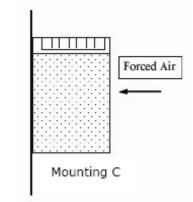




Mounting A

		ł	F	0	rc	ec	17	١ir]
. '	۰.	÷,	۰.	۰.	۰.	۰.	۰.	۰.	•
Γ	Г	Т	Т	Т			Г	٦	
-		-	-	-		_	_	-	-

Mounting B

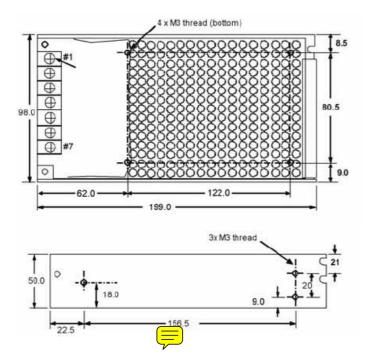


Release Date: March 13, 2006 Revision: A



Switch Mode Power Supplies Single Output AC/DC Power Supply with PFC

Outline Dimensions (mm):

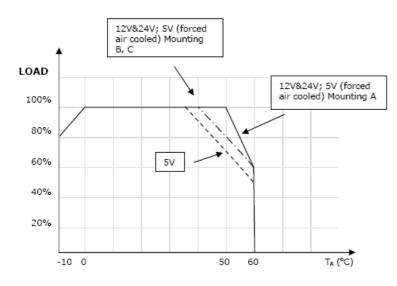


TERMINAL SCREW ASSIGNMENT

1,2 : AC INPUT # 3 : FG # 4,5 : DC OUTPUT -V # 6,7 : DC OUTPUT +V

Unit : mm Tolerance : +/-1.0mm

Derating Curve:



Connector Types:

Input: Screw Terminals Output: Screw Terminals

RoHS Compliance: This power supply meets the requirements 2002/95/EC, know as the RoHS initiative.

* Upon printing, this document is considered "uncontrolled". Please contact Triad Magnetics' website for the most current version.

Web: www.TriadMagnetics.com Phone 951-277-0757 Fax 951-277-2757	22520B Temescal Canyon Road Corona, California 92883	Release Date: March 13, 2006 Revision: A
---	--	---