PHY131H1F - Class 22

Today we finish off Chapter 7:

7.8 Power7.9 Gravitational Potential Energy inSpace



Wake-up Poll Question!

A firecracker explodes in midair and suddenly breaks up into many $\frac{1}{4}$ fragments. Which of the following statements are true regarding conditions immediately before and immediately after the explosion:

- I. The total momentum of the fragments is equal to the original momentum of the firecracker.
- II. The total kinetic energy of the fragments is equal to the original kinetic energy of the firecracker.
 - A. Neither statement is true.
 - B. Statement I only
 - C. Statement II only
 - D. Both Statement I and Statement II



1

•A 0.50 kg basketball moving upward at 4.0 m/s strikes a 0.05 kg tennis ball, initially moving downward at 4.0 m/s. Their collision is perfectly elastic. What is the speed of the tennis ball immediately after the collision?

$v_{1\rm f} = \frac{m_1 - m_2}{m_1 + m_2} v_{1\rm i}$	$v_{2f} = \frac{2m_1}{m_1 + m_2} v_{1i}$	(Elastic collision with ball 2 initially at rest.)
SKETCH & TRANSLATE.		
SIMPLIFY & DIA	GRAM	

REPRESENT MATHEMATICALLY

SOLVE & EVALUATE

3

Synchronous Midterm Assessment 4 Rubric

Tue, Nov. 17, 8:10-8:45pm Toronto Time

Done on Crowdmark: Two problems, you must write out the solutions

Based on Chs. 7, 8 and Practicals 3, 4a

SKETCH AND TRANSLATE (2 points)

- Sketch the initial and final states of the process, labeling the known and unknown information.
- Choose the system of interest.
- Include the object of reference and the coordinate system.
- For Ch.8 problems, include an axis of rotation.

Synchronous Midterm Assessment 4

SIMPLIFY AND DIAGRAM (2 points)

- State which simplifications can you make to the objects, interactions, and processes?
- Ch.7: State which energy types are changing.
- Ch.7: State whether or not external objects are doing work on your system.
- Ch.7: Use the initial and final sketches to help draw a work-energy bar chart.
- Ch.8: Draw a force diagram, showing the rotation axis and the places where the forces are applied

5

Synchronous Midterm Assessment 4

REPRESENT MATHEMATICALLY (2 points)

- Ch.7: Convert the bar chart into a mathematical description of the process.
- Ch.7: Each bar in the chart will appear as a single term in the equation.
- Ch.8: Use the force diagram to apply the conditions of equilibrium

SOLVE AND EVALUATE (2 points)

- Solve for the unknown and evaluate the result.
- Does it have the correct units? Is its magnitude reasonable? Do the limiting cases make sense?

Recap: Increase in the system's internal energy due to friction

Increase in the system's internal energy due to friction

$$\Delta U_{\rm int} = +f_k d \tag{6.8}$$

where f_k is the magnitude of the average friction force exerted by the surface on the object moving relative to the surface and d is the distance that the object moves across that surface. The increase in internal energy is shared between the moving object and the surface.

Including friction in the work-energy equation as an increase in the system's internal energy produces the **same result** as calculating the work done by the friction force.

7

• **Ch.7 Example:** A box of mass, *m*, starts sliding with initial speed *v* up an incline of angle θ above the horizontal. The coefficient of kinetic friction between the incline and the box is μ_k . How far along the incline does the box go before it stops?

SKETCH & TRANSLATE.

REPRESENT MATHEMATICALLY

SIMPLIFY & DIAGRAM

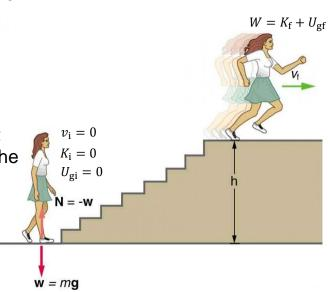
SOLVE & EVALUATE

7.8 Power

- Measure of how fast work is done
- In equation form:

Unit of power

- joule per second, called the watt after James Watt, developer of the steam engine
 - 1 joule/second = 1 watt
 - 1 kilowatt = 1000 watts



9

Poll Question

Rita raises a 10 kg package at constant speed to a height of 2.5 m in 2.0 s.

If she were to raise the same package to the same height in 1.0 s rather than 2.0 s, how would the work and power change?

- A. the work and power would both stay the same
- B. the work would stay the same, but the power would double
- C. the work would double, but the power would stay the same
- D. the work and power would both double

Poll Question

A sports car accelerates from zero to 30 mph in 1.5 s.

How long does it take for it to accelerate from zero to 60 mph, assuming the power of the engine to be independent of velocity and neglecting friction?

- **A**. 2 s
- **B**. 3 s
- **C**. 4.5 s
- **D**. 6 s
- E. 9 s
- **F.** 12 s

11



Electric Power

- The unit of power is the watt, which is defined as 1 watt = 1 W = 1 J/s
- Energy is measured by Ontario Hydro (the company that sells electricity in this province) in kWh "kiloWatt hours".
- 1 kWh is the amount of energy used by a power of 1kW over 1 hour
- 1 kWh = 1000 J/s * 60 min/hour * 60 s/min
- 1 kWh = 3.6 million Joules



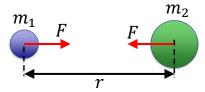
- Electricity in Ontario in 2019 came from Nuclear Power plants (58%), waterfalls and dams (24%), wind farms (8%), natural gas (6%), and solar/bioenergy (4%).
- The cost of electricity used to be adjusted depending on the time of day you were using it. It was more expensive to use electricity in your home during Mon-Fri 9-5 hours, and less expensive at night.
- Since COVID, the rates in Ontario have been fixed to one rate to accommodate people working from home.
- The COVID cost of electricity is \$0.128/kWh for all hours of the day.

Your clothes dryer uses 5000 Watts and you need to run it for 1 hour to dry your clothes. How much does this cost?



Gravity Review

It was Newton who first recognized that gravity is an attractive, long-range force between any two objects.



When two objects have masses m_1 and m_2 and centers are separated by distance r, each object attracts the other with a force given by Newton's law of gravity, as follows:

$$F = \frac{Gm_1m_2}{r^2}$$

where $G = 6.67 \times 10^{-11}$ N m² kg⁻² is the Gravitational constant (the same everywhere in the universe).

Gravitational Potential Energy

When two isolated masses m_1 and m_2 interact over large distances, they have a gravitational potential energy of

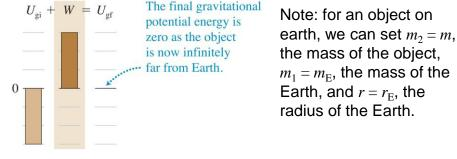
$$U_{\rm g} = -\frac{Gm_1m_2}{r}$$

where we have chosen the zero point of potential energy at $r = \infty$, where the masses will have no tendency, or potential, to move together.

Note that this equation gives the potential energy of masses m_1 and m_2 when their *centers* are separated by a distance *r*.

Gravitational potential energy and negative energy

- The gravitational potential energy is zero when the objects are an infinite distance apart.
 - The only way to add positive energy to a system and have it become zero is if it starts with negative energy.
 - The gravitational potential energy is therefore negative when the objects are closer together.

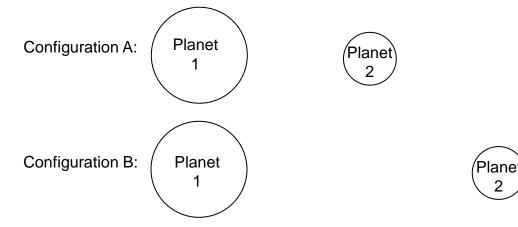


$$U_{\rm g} = -\frac{Gm_Em}{r_E}$$

17

Poll Question

- In the diagram below, two different configurations of planets 1 and 2 are shown.
- In configuration B, the two planets are further apart than in configuration A.
- If we consider planets 1 and 2 as a system together, which configuration (A or B) has more gravitational potential energy?



How can two equations that look so different be about the same thing?

$$U_{\rm g} = mgy$$
 $U_{\rm g} = -\frac{Gm_Em}{r_E}$

- Let's do an Example: A 5 kg cat starts at ground level, and then goes up to the restaurant of the CN Tower, 350 m up.
- Using the good-old approximate equation, $U_g = mgy$, calculate the change in gravitational potential energy of the cat.
- $\Delta U_g = mgy_2 mgy_1 = (5 \text{ kg}) (9.8 \text{ m/s}^2) (350) 0 = 17,000 \text{ Joules}$
- Next, let's try the correct equation, $U_g = -\frac{Gm_Em}{r}$, and re-calculate the change in gravitational potential energy of this cat.

19

How can two equations that look so different be about the same thing?

$$U_{\rm g} = mgy$$

 $U_{\rm g} = -\frac{Gm_Em}{r_E}$

- Using the correct equation, $U_g = -\frac{Gm_Em}{r}$, calculate the change in gravitational potential energy of the cat.
- Note that the base of the CN tower is at a distance of about $r_1 = 6,371,000 \text{ m}$ from the centre of the Earth. If that's exactly true, then the restaurant is $r_2 = 6,371,350 \text{ m}$ from the centre of the earth.
- $\Delta U_g = -\frac{Gm_Em}{r_2} \left(-\frac{Gm_Em}{r_1}\right) = Gm_Em\left(\frac{1}{r_1} \frac{1}{r_2}\right)$
- $\Delta U_g = (6.7 \times 10^{-11})(6.0 \times 10^{24})(5) \left(\frac{1}{6,371,000} \frac{1}{6,371,350}\right) = 17,000$ Joules!

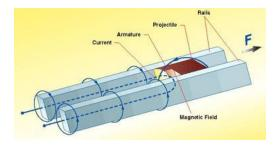
How can two equations that look so different be about the same thing?

$$U_{\rm g} = mgy$$
 $U_{\rm g} = -\frac{Gm_Em}{r_E}$

- Actually, the zero-points of these two equations are quite different.
- $U_{\rm g} = mgy$ is zero at the Earth's surface, while $U_{\rm g} = -\frac{Gm_Em}{r_E}$ is zero at infinity.
- But, since the zero-point is arbitrary, these two equations are physically the same, as long as you are not too far from the Earth's surface!

21

Launching a spacecraft



- · People have considered making a spacecraft launch system using a rail gun
- (Don't worry about the technical details of this: basically imagine a big gun on Earth's surface shooting the spacecraft into space.)
- What is the minimum speed the spacecraft must be launched at from Earth's surface in order to completely escape Earth's gravity?
- Note: In order to get to r → ∞ and stop, the final energy must equal zero. So
 the initial energy must be at least zero.

What is the minimum speed the spacecraft must be launched at from Earth's surface in order to completely escape Earth's gravity? SKETCH & TRANSLATE.	REPRESENT MATHEMATICALLY
SIMPLIFY & DIAGRAM	SOLVE & EVALUATE
23	Rails
l aunching a spacecra	Armature Projectile

- Launching a spacecraft Answer: $v_{escape} = \sqrt{\frac{2Gm_E}{r_E}}$
- Projectio Current Magnetic Field

- For Earth, this is about 11 km/s.
- Anything going this fast through the air would be instantly vapourized and explode, due to air friction.
- Notice: The escape speed does **not depend** on the mass of the escaping object: a tiny speck of dust and a huge boulder would need the same initial speed to leave Earth.

•

Poll Question

- Planet 1 has twice the mass of Planet 2. From this information, what can we conclude about the escape speed for Planet 1 compared to that of Planet 2?
 - A. The escape speed for Planet 1 must be twice as great as the escape speed from Planet 2.
 - B. The escape speed for Planet 1 must be four times as great as the escape speed from Planet 2.
 - C. The escape speed for Planet 1 is the same as the escape speed from Planet 2.
 - D. The escape speed for Planet 1 is greater than the escape speed from Planet 2, but we cannot say how much greater.
 - E. We cannot conclude anything about the escape speed for Planet 1 without knowing the radii of the two planets.

 $v_{\rm escape} =$ Black holes

- The equation for escape speed suggests something amazing:
 - If the mass of the Earth were large enough or its radius small enough, the escape speed could be very large.
 - If any object's escape speed were faster than the speed of light, light leaving the star's surface would not be moving fast enough to escape; the star would be completely dark!

Before Class 23 on Wednesday

- Please start reading Chapter 8:
- 8.1 Extended Objects
- 8.2 Torque
- Remember on tomorrow by 8:45pm you have to upload your Ch.8 Prequiz onto the Crowdmark site. It's worth 16 homework credits for good-faith participation by the deadline (this one won't be carefully marked).